Visit of Members of European Parliament

The role of Compete 2020 in national competitiveness

Jaime S. Andrez

Chairman of the Board 27 February 2019







- 1 PT 2020
 - 2 COMPETE 2020
 - 3 PT 2020 Incentives System
- 4 Some Figures





- 1 PT 2020
 - 2 COMPETE 2020
 - 3 PT 2020 Incentives System
- 4 Some Figures





PT 2020 – Main domains

THEMATIC DOMAINS

COMPETITIVENESS AND INTERNATIONALISATION

SOCIAL INCLUSION AND EMPLOYMENT

HUMAN CAPITAL

SUSTAINABILITY AND
EFFICIENCY IN THE USE OF
RESOURCES

TRANSVERSAL DOMAINS

REFORM OF THE PUBLIC ADMINISTRATION

DEMOGRAPHIC EVOLUTION (POPULATION-AGEING)

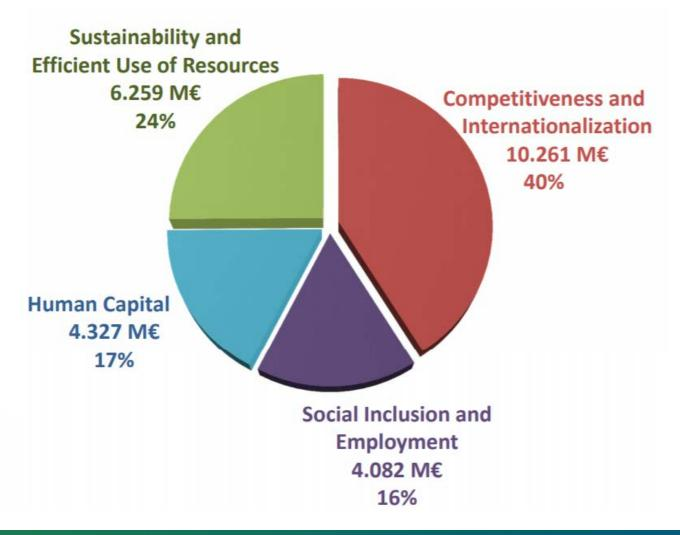
TERRITORIALIZATION OF PUBLIC POLICIES, OF EMPLOYMENT AND OF THE QUALIFICATION OF PERSONS







PT 2020 – Fund allocation





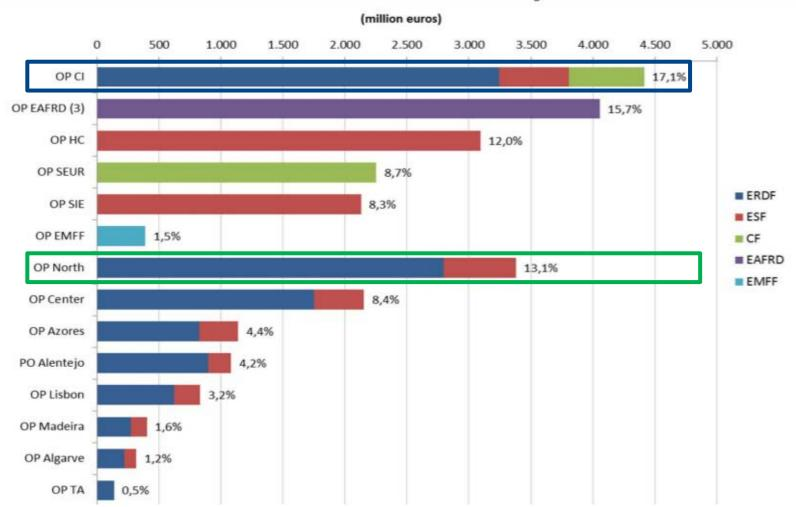




Strategic framework

Indicative allocation of ESI by OP and Fund

Allocation ESIF = 25.793 M€ Allocation Cohesion Policy Funds= 21.342 M€



1

PT 2020 – Overview of ESI approved in North Region (data to December 31, 2018)

(million euros)

Measure of Support	OP The Total eligible costs	ematic Union co- financing	Regional Pro 20 Total eligible costs	_	TO [*] NUTS I Total eligible costs		Weight of Support to the North Region in the Total PT2020
Companies	2 758	1 423	1 694	943	4 452	2 366	46%
Education	1 140	969	111	94	1 251	1 064	59%
Territory	199	165	671	555	870	720	37%
Employment	787	679			787	679	48%
Science	547	464	181	153	727	618	54%
Social inclusion	313	261	56	46	370	306	44%
Economy	174	147	127	108	301	255	41%
Sustainable development	201	167	41	36	242	203	35%
Transport	198	168			198	168	40%
TOTAL NUTS II Norte	6 318	4 444	2 880	1 933	9 198	6 377	46%

Portugal (only the mainland)

- 1 PT 2020
 - 2 COMPETE 2020

- 3 PT 2020 Incentives System
- 4 Some Figures





COMPETE 2020 – Main objective

OBJECTIVE: improving the competitiveness of enterprises and their internationalisation (in global competitive contexts), creating jobs and generating wealth and well-being



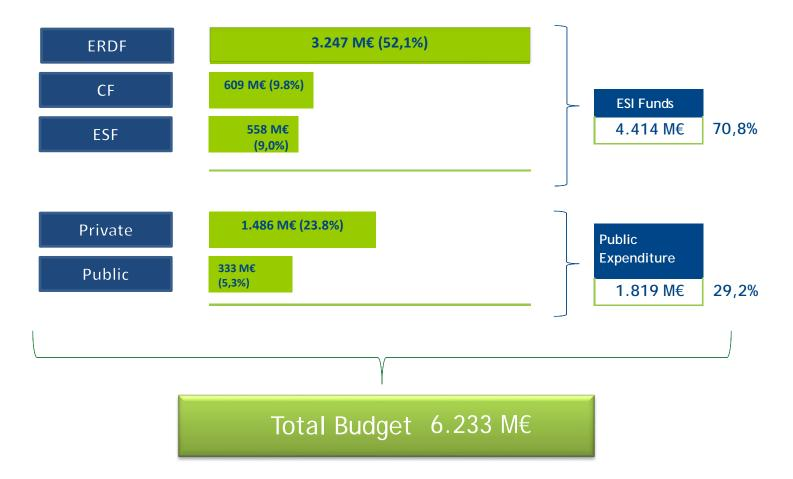






Structure and budget allocation

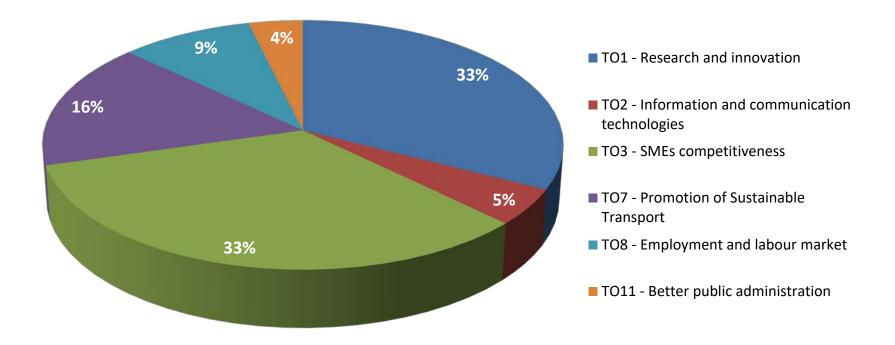
Programme Budget for 2014-2020







COMPETE 2020 - Budget allocation









- 1 PT 2020
 - 2 COMPETE 2020
 - 3 PT 2020 Incentives System
- 4 Some Figures





Innovation

Entrepreneurship

SME Qualification

SME internationalization

R&D

Support for investments of an innovative nature, tradable, with a high degree of national incorporation and creation of qualified employment

Support for qualified and creative entrepreneurship projects of SMEs, less than 2 years old (financing by the Regional OPs) Support for SME investment in dynamic competitiveness factors (strategy, management and organization, logistics, marketing, ICT, eco-innovation, quality, ...)

Support for SME
investment in
internationalisation
(presence in new
markets,
international
promotion and
marketing,
knowledge and
market
prospection)

Support for R&D
projects
(including
between
companies and
entities of the
National
scientific and
technological
system - NSTS)

Rate 25% NR + 50% Loan

co-financing rate: 45%/85%

Rate: 25%/85%

Simplified Projects (Vouchers) – Purchase consulting services

Professional Training(associated with investment projects)





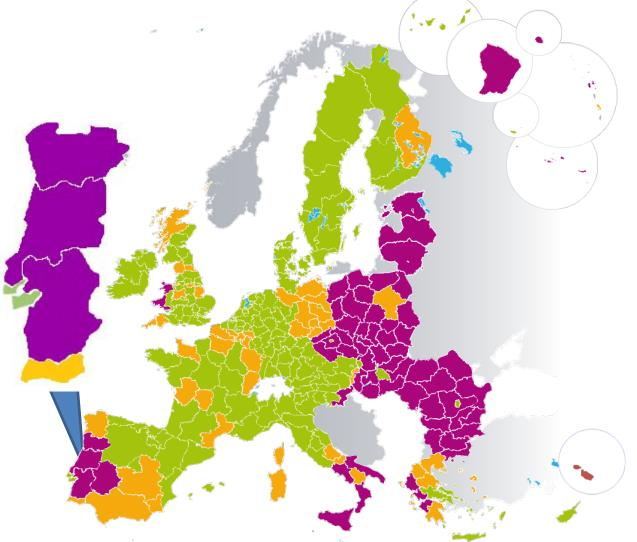




Regions / GDP/per capita*

- Less developed regions
 - < 75 % EU average
- Transition regions 75-90%
- more developed regions EU > 90 %

*EU27=100









Incentive System Network: Regulation and a unique Information System, as well as a key to allocate projects

Coordination by COMPETE 2020



Operational Programs **C** MPETE **2020**



2020





Allocation considering:

Dimension

or

- Investment









- 1 PT 2020
 - 2 COMPETE 2020
 - 3 PT 2020 Incentives System
- 4 Some Figures





COMPETE2020-General overview of the implementation

(million euros)

Itens	C2020	C2020 (North)
Number of supported entities	5 351	2 153
Total investment	8 190 231	2 936 607
Total eligible costs	7 448 419	2 669 427
Union co-financing	4 375 445	1 474 301

Thematic programs contribute to the northern region with a total of 4 thousand million of euros (from 6 thousand million of euros)

Data source: SGO 2020 | January 31, 2019







Incentive Systems -General overview of the implementation

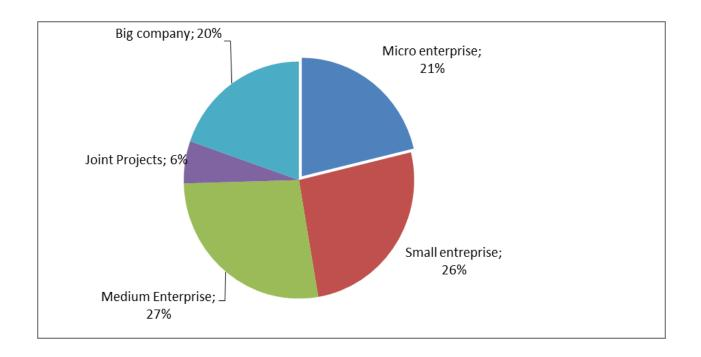
(million euros)

Itens	PT 2020	C2020	C2020 (North)
Number of supported entreprises	12 913	3 353	1 526
Total investment	9 941 744	6 009 672	2 492 372
Total eligible costs	8 910 430	5 516 462	2 273 805
Union co- financing	4 691 682	2 845 716	1 138 041





Incentive Systems | Allocation - General overview of the implementation: By company size

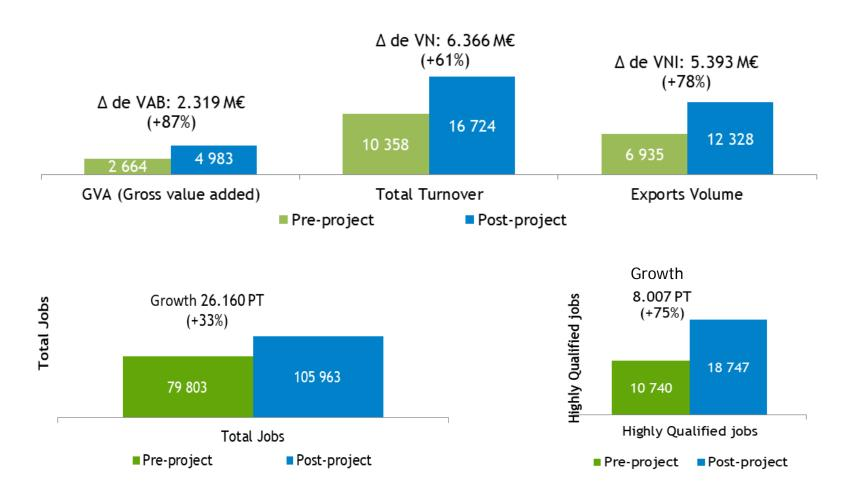


data source : SGO 2020 | January 31, 2019





Incentive Systems - Some results (Innovation Incentive System)



Data source: SGO 2020 | January 31, 2019





